ROLLCO LINEAR SOLUTIONS YOUR WAY

DE..35

Full extension consisting of two guide rails, combined as double-T profile, form the intermediate element, and two sliders, which as fixed and movable element form the connection to the adjacent construction. The square crosssection allows a compact size with high load capacities and low deflection, especially with radial loading. A custom design is available for extensions with double-sided strokes. The simultaneous movement of the intermediate element is implemented with a driving disc.

There are three versions of fixing holes available for the DE series in sizes 22 to 43:

- Version DEF with threaded holes.
- Version DEV with countersunk holes.
- Version DEM, both variants (mixed).
- · Size 63 is always with threaded holes.

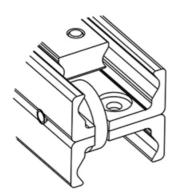
Custom Design DE Version D

The eccentrically located driving disc on both ends of the DE...D ensures that the intermediate element is carried along and does not remain standing at an undefined location during double-sided strokes. This custom design is available in sizes 28, 35, 43 and 63 with all three versions of the fixing holes. It is built on the standard design of the DE series, however deviates in the technical data based on the model. For CAD-files or more information please contact Rollco.

Special strokes are defined as deviations from standard stroke H. See section "Special strokes" in the document Technical Information for Telescopic Rail Heavy.

Dimensions in mm.

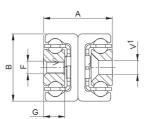
System Load Capacity Radial and System Load Capacity Axial values refers to a pair of rails.

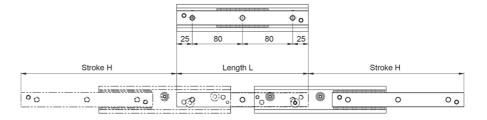


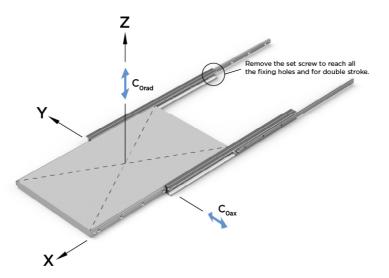


General Data

DE22 - 43







Designation	Length	Stroke	Weight (kg/m)	System Load Capacity Radial (N)	System Load Capacity Axial (N)
DE35-210	210	254	6.1	804	562
DE35-290	290	318	6.1	1600	1120
DE35-370	370	406	6.1	2050	1436
DE35-450	450	494	6.1	2500	1586
DE35-530	530	558	6.1	3370	1456
DE35-610	610	646	6.1	3816	1252
DE35-690	690	734	6.1	3378	1096
DE35-770	770	798	6.1	3182	1032
DE35-850	850	886	6.1	2850	926
DE35-930	930	974	6.1	2582	838
DE35-1010	1010	1038	6.1	2466	800
DE35-1090	1090	1126	6.1	2262	734
DE35-1170	1170	1214	6.1	2090	678
DE35-1250	1250	1278	6.1	2012	654
DE35-1330	1330	1366	6.1	1874	608
DE35-1410	1410	1454	6.1	1754	570
DE35-1490	1490	1518	6.1	1700	552

Rollco AB • Box 22234 • 250 24 Helsingborg • Sverige Tel. +46 42 15 00 40 • info@rollco.se • org.nr 556574-0353

Every care has been taken to ensure the accuracy of the information in this document, but we take no liability for any errors or omissions. We reserve the right to make changes without prior notice.

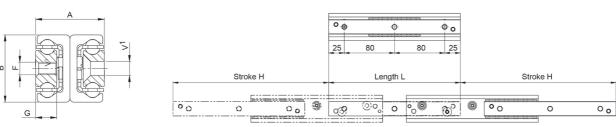
General Data

Designation	Number of Fixing Holes
DE35-210	3
DE35-290	4
DE35-370	5
DE35-450	6
DE35-530	7
DE35-610	8
DE35-690	9
DE35-770	10
DE35-850	11
DE35-930	12
DE35-1010	13
DE35-1090	14
DE35-1170	15
DE35-1250	16
DE35-1330	17
DE35-1410	18
DE35-1490	19

Rollco AB • Box 22234 • 250 24 Helsingborg • Sverige Tel. +46 42 15 00 40 • info@rollco.se • org.nr 556574-0353 Every care has been taken to ensure the accuracy of the information in this document, but we take no liability for any errors or omissions. We reserve the right to make changes without prior notice.

Dimensions





Designation	А	В	F	G	V
DE35-210	34	35	M6	10	M6
DE35-290	34	35	M6	10	M6
DE35-370	34	35	M6	10	M6
DE35-450	34	35	M6	10	M6
DE35-530	34	35	M6	10	M6
DE35-610	34	35	M6	10	M6
DE35-690	34	35	M6	10	M6
DE35-770	34	35	M6	10	M6
DE35-850	34	35	M6	10	M6
DE35-930	34	35	M6	10	M6
DE35-1010	34	35	M6	10	M6
DE35-1090	34	35	M6	10	M6
DE35-1170	34	35	M6	10	M6
DE35-1250	34	35	M6	10	M6
DE35-1330	34	35	M6	10	M6
DE35-1410	34	35	M6	10	M6
DE35-1490	34	35	M6	10	M6

Rollco AB • Box 22234 • 250 24 Helsingborg • Sverige Tel. +46 42 15 00 40 • info@rollco.se • org.nr 556574-0353 Every care has been taken to ensure the accuracy of the information in this document, but we take no liability for any errors or omissions. We reserve the right to make changes without prior notice.