PSS 32 - Shaft 14 mm hollow

- Positioning system with IP 65
- · Absolute measuring system, without battery
- Galvanically separated supply voltages between control and motor and bus
- Absolute encoder eliminates the need for reference runs during system setup and installation of replacements
- Easy address assignment directly on the device using integrated address switches (not for IO-Link)
- Manual disconnecting lever permits manual disconnection of the gearbox
- Regulation of the current torque prevents overloading and unnecessary run aborts
- Strong breakaway torque enables safe start-up even after an extended standstill
- Intelligent running behaviour. Recognises the difference between obstacles and dirt
- Spindle offset run: Excludes inconsistencies due to lash in the spindle
- Condition monitoring of supply voltage, drag error (permits optimum adjustment of current position), power consumption and torque
- Partial safety function for STO (Safe Torque Off)

Dimensions in mm.

Type: Horizontal

Nominal Torque (Nm): 2; 5; 10; 18 Nominal Speed (rpm): 17; 30; 68; 150 Nominal Voltage (V DC): 24 (± 10 %) Nominal Current (A): 2.2 - 3.1

Output Shaft (mm): 14 Output Shaft Type: Hollow

BUS Communication: Can Open (CA); Profi Bus (DP); Device Net (DN); Modbus (MB); IO-Link (IO); ProfiNet (PN); Sercos (SE); EtherCat (EC); Ethernet IP (EI); PowerLink

(PL)
Electrical connection: "Standard; with jog keys; 1
connector Y-encoded or 1 connector Y-encoded with jog
keys"

Protection Class: IP65 Motor: EC-motor

Supply Voltage: 24 V DC ± 10 % galvanically separated

between control and motor and bus

Measurement System: Absolute, optical-magnetic

Accuracy: ± 0.9°

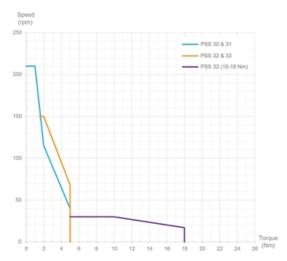
Intermittence: 20% (basis time 600 s)
Manual Adjustment: Standard
Brake: Optional (holding brake)

Material: Stainless steel housing. See pdf for details.



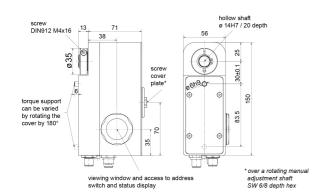
PSS 32 - Shaft 14 mm hollow

Performance Curve - Direct Drives PSS

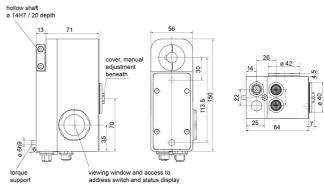


General Data

PSS 322 / 325-14



PSS 3210 / 3218-14



Designation	Nominal Torque (Nm)	Nominal Speed (rpm)	Nominal Current (A)	Self-holding Torque (Nm)	Positioning Range (rot.)
PSS 322-14H	2	150	3.1	1	250
PSS 325-14H	5	68	3.1	2.5	250
PSS 3210-14H	10	30	2.2	5	250
PSS 3218-14H	18	17	2.2	9	250