PSS 30 - Shaft 14 mm solid

- Positioning system with IP 65
- · Absolute measuring system, without battery
- Galvanically separated supply voltages between control and motor and bus
- Absolute encoder eliminates the need for reference runs during system setup and installation of replacements
- Easy address assignment directly on the device using integrated address switches (not for IO-Link)
- Manual disconnecting lever permits manual disconnection of the gearbox
- Regulation of the current torque prevents overloading and unnecessary run aborts
- Strong breakaway torque enables safe start-up even after an extended standstill
- Intelligent running behaviour. Recognises the difference between obstacles and dirt
- Spindle offset run: Excludes inconsistencies due to lash in the spindle
- Condition monitoring of supply voltage, drag error (permits optimum adjustment of current position), power consumption and torque
- Partial safety function for STO (Safe Torque Off)

Dimensions in mm.

Contact us for CAD-files.

Type: Horizontal

Nominal Torque (Nm): 1; 2; 5 Nominal Speed (rpm): 40; 100; 210 Nominal Voltage (V DC): 24 (± 10 %)

Nominal Current (A): 2.4 Output Shaft (mm): 14 Output Shaft Type: Solid

BUS Communication: Can Open (CA); Profi Bus (DP); Device Net (DN); Modbus (MB); IO-Link (IO); ProfiNet (PN); Sercos (SE); EtherCat (EC); Ethernet IP (EI); PowerLink

(PL)

Electrical connection: "Standard; with jog keys; 1 connector Y-encoded or 1 connector Y-encoded with jog

keys"

Protection Class: IP65 Motor: EC-motor

Supply Voltage: 24 V DC ± 10 % galvanically separated

between control and motor and bus

Measurement System: Absolute, optical-magnetic

Accuracy: ± 0.9°


Intermittence: 20% (basis time 600 s)
Manual Adjustment: Standard
Brake: Optional (holding brake)

Material: Stainless steel housing. See pdf for details.

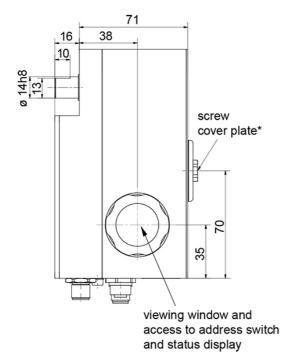


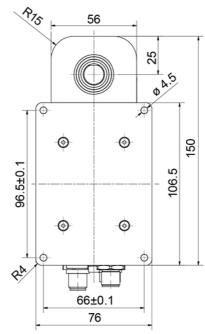
PSS 30 - Shaft 14 mm solid

Performance Curve - Direct Drives PSS



General Data





* over a rotating manual adjustment shaft SW 6/8 depth hex

| Designation | Nominal Torque (Nm) | Nominal Speed (rpm) | Nominal Current (A) | Self-holding Torque (Nm) | Positioning Range (rot.) |
|-------------|------------------------|------------------------|---------------------|-----------------------------|--------------------------|
| PSS 301-14V | 1 | 210 | 2.4 | 0.5 | 250 |
| PSS 302-14V | 2 | 100 | 2.4 | 1 | 250 |
| PSS 305-14V | 5 | 40 | 2.4 | 2.5 | 250 |